NJSLA Results: Spring 2023 Administration West Milford Twp. Public Schools

October 17, 2023





NJSLA - a BRIEF history

- In 2015, NJ adopted the Partnership for Assessment of Readiness for College and Careers (PARCC) to replace HSPA
- In 2019, NJ Student Learning Assessment reconfigured
- NO tests administered 2020 or 2021
- May 2023
 - ELA grades 3-9
 - Math grades 3-8, Algebra 1, Geometry, Algebra 2
 - Science grades 5, 8, 11

NJSLA ELA/Math Performance Levels

Level 1 - Did not yet meet expectations [650 - 699]

Level 2 - Partially met expectations [700-724]

Level 3 - Approached expectations [725 - 749]

Level 4 - Met expectations [750 - 809]

Level 5 - Exceeded expectations [810 - 850]



NJSLA Science Levels

Level 1 - Below Proficient

- Grade 5 & 8: 100-149
- Grade 11: 100-157

Level 2: Near Proficiency

- Grade 5 & 8: 150-199
- Grade 11: 158-199

Level 3: Proficient

- Grade 5: 200-242
- Grade 8: 200-230
- Grade 11: 200-249

Level 4: Advanced Proficient

- Grade 5: 243-300
- Grade 8: 231-300
- Grade 11: 250 300



Comparison of West Milford's Spring 2022 and 2023 NJSLA Administrations English Language Arts – Percentages

Level 1: Below Proficient Level 2: Near Proficiency Level 3: Proficient Level 4: Advanced Proficiency

Grade	Level 1 2022	Level 1 2023	Level 2 2022	Level 2 2023	Level 3 2022	Level 3 2023	Level 4 2022	Level 4 2023	Level 5 2022	Level 5 2023	Change in Level 1 and Level 2 from 2022 to 2023	Change in Level 4 and Level 5 from 2022 to 2023
3	12.4	13.5	16.2	12.0	22.9	32.8	43.3	38.5	5.2	3.1	- 3.1	- 6.9
4	8.2	9.0	13.8	14.0	28.7	28.8	40.0	41.0	9.2	7.2	+ 1	- 1
5	2.6	7.5	16.2	10.1	26.1	22.6	50.0	54.3	5.1	5.5	- 1.2	+ 4.7
6	9.5	11.9	16.9	13.6	35.5	31.5	35.5	37.9	2.5	5.1	- 0.9	+ 5
7	8.4	10.8	16.5	18.8	28.4	37.5	38.3	30.8	8.4	2.1	+ 4.7	- 13.8
8	6.6	10.7	8.0	11.5	27.0	28.2	44.9	40.1	13.5	9.5	+ 7.6	- 8.8



Notes: Percentages may not total 100 due to rounding.

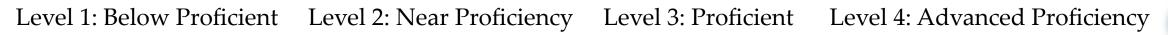
Comparison of West Milford's Spring 2022 and 2023 NJSLA Administrations English Language Arts – Percentages

Level 1: Below Proficient Level 2: Near Proficiency Level 3: Proficient Level 4: Advanced Proficiency

Grade	Level 1 2022	Level 1 2023	Level 2 2022	Level 2 2023	Level 3 2022	Level 3 2023	Level 4 2022	Level 4 2023	Level 5 2022	Level 5 2023	Change in Level 1 and Level 2 from 2022 to 2023	Change in Level 4 and Level 5 from 2022 to 2023
9	11.4	9.6	17.6	17.1	32.9	23.1	31.9	43.8	6.2	6.4	- 2.3	+ 12.1



Comparison of West Milford's Spring 2022 and 2023 NJSLA Administrations Mathematics – Percentages



Grade	Level 1 2022	Level 1 2023	Level 2 2022	Level 2 2023	Level 3 2022	Level 3 2023	Level 4 2022	Level 4 2023	Level 5 2022	Level 5 2023	Change in Level 1 and Level 2 from 2022 to 2023	Change in Level 4 and Level 5 from 2022 to 2023
3	5.2%	6.3	27%	15.6	25.1%	24.5	46.4%	44.3	10.4%	9.4	- 10.3	- 3.1
4	4.6	6.8	17.3	11.7	34.2	28.8	39.3	47.7	4.6	5.0	- 3.4	+ 8.8
5	6.4	5.5	18.9	16.0	36.9	38.0	34.3	35.5	3.4	5.0	- 3.8	+ 2.8
6	9.1	6.9	25.2	25.4	41.7	36.6	22.3	28.0	1.7	3.0	- 2	+ 7
7	6.3	16.3	31.2	34.9	41.6	39.1	20.8	9.8	0.0	0.0	+ 13.7	- 11
8*	24.8	31.6	36.4	32.7	26.7	20.5	12.1	15.2	0.0	0.0	+ 3.1	+ 3.1
Algebra 1	0.9	9.8	10.3	26.5	47.9	35.9	41.0	27.8	0.0	0.0	+ 25.1	- 13.2
Geometry	0.0	1.0	3.2	13.0	45.2	50.0	48.4	36.0	3.2	0.0	+ 10.8	- 15.6



Notes: *Some students in grade 8 participated in the NJSLA Algebra I assessment in place of the 8th grade math assessment. The NJSLA Math 8 outcomes are not representative of grade 8 performance as a whole. Percentages may not total 100 due to rounding.

Comparison of West Milford's Spring 2022 and 2023 NJSLA Administrations Mathematics – Percentages

Level 1: Below Proficient Level 2: Near Proficiency Level 3: Proficient Level 4: Advanced Proficiency

Grade	Level 1 2022	Level 1 2023	Level 2 2022	Level 2 2023	Level 3 2022	Level 3 2023	Level 4 2022	Level 4 2023	Level 5 2022	Level 5 2023	Change in Level 1 and Level 2 from 2022 to 2023	Change in Level 4 and Level 5 from 2022 to 2023
Algebra 1	20.9	13.5	22.2	33.1	39.2	36.2	17.7	17.2	0	0	+ 3.5	- 0.5
Geometry	1.9	1.5	17.3	12.1	61.5	48.5	19.2	37.9	0	0	- 5.6	+ 18.7
Algebra 2	9.1	0	0	19	18.2	33.3	72.7	47.6	0	0	+ 9.9	- 25.1



Notes: *Some students in grade 8 participated in the NJSLA Algebra I assessment in place of the 8th grade math assessment. The NJSLA Math 8 outcomes are not representative of grade 8 performance as a whole. Percentages may not total 100 due to rounding.

Comparison of West Milford's Spring 2022 and 2023 NJSLA Administrations Science – Percentages

Level 1: Below Proficient Level 2: Near Proficiency Level 3: Proficient Level 4: Advanced Proficiency

Grade	Level 1 2022	Level 1 2023	Level 2 2022	Level 2 2023	Level 3 2022	Level 3 2023	Level 4 2022	Level 4 2023	Change in Level 1 and Level 2 from 2022 to 2023	Change in Level 3 and Level 4 from 2022 to 2023
5	31.3	25	42.9	46.5	19.7	24	6	4.5	- 2.7	+ 2.8
8	29.2	33.7	53.3	52.1	16.1	13.8	1.5	0.4	+ 3.3	- 3.4
11	50	42.1	27.4	29.9	18.7	22.2	3.9	5.9	- 5.4	+ 5.5

Notes: Percentages may not total 100 due to rounding.

Comparison of West Milford's Student Tested Spring 2022 and 2023 NJSLA Administrations English Language Arts – Percentages

Number of Students Tested

Grade	2022	2023	Difference
3	210	192	- 18
4	195	222	+ 27
5	234	199	- 35
6	242	235	+ 7
7	261	240	- 21
8	274	262	- 12
9*	210	251	+ 41

Note: Grade 9 row includes grade 9 students only.



Comparison of West Milford's Student Tested Spring 2022 and 2023 NJSLA Administrations Mathematics– Percentages

Number of Students Tested

Grade	2022	2023	Difference
3	211	192	- 19
4	196	222	+ 26
5	233	200	- 33
6	242	232	- 10
7	221	215	- 6
8*	165	171	+ 6
Algebra 1	275	245	- 30
Geometry	83	100	+ 17

Note: *Some students in grade 8 participated in the NJSLA Algebra I assessment in place of the 8th grade math assessment. The NJSLA Math 8 outcomes are not representative of grade 8 performance as a whole.



Comparison of West Milford's Student Tested Spring 2022 and 2023 NJSLA Administrations Mathematics– Percentages

Number of HS Students Tested

Grade 9	2022	2023	Difference
Algebra 1	158	163	+ 5
Geometry	52	66	+ 14
Algebra 2	11	21	+ 10



Comparison of West Milford's Student Tested Spring 2022 and 2023 NJSLA Administrations Science– Percentages

Number of Students Tested

Grade	2022	2023	Difference
5	236	205	- 31
8	278	268	- 10
11	238	233	- 5



Comparison of West Milford's Spring 2022 and 2023 NJSLA Administrations English Language Arts – Percentages (Levels 1 and 2)

•Level 1: Not Yet Meeting Expectations

•Level 2: Partially Meeting Expectations

Grade	Level 1 2022 District	Level 1 2022 State	Level 1 2023 District	Level 1 2023 State	Level 2 2022 District	Level 2 2022 State	Level 2 2023 District	Level 2 2023 State
3	12.4	20.1	13.5	20.7	16.2	15.5	12.0	14.9
4	8.2	14.4	9.0	12.8	13.8	14.3	14.0	14.6
5	2.6	12.5	7.5	12.3	16.2	14.7	10.1	14.1
6	9.5	10.6	11.9	12.0	16.9	15.6	13.6	14.4
7	8.4	12.3	10.8	11.7	16.5	13.5	18.8	12.7
8	6.6	14.3	10.7	12.9	8.0	13.2	11.5	11.6



Comparison of West Milford's Spring 2022 and 2023 NJSLA Administrations English Language Arts – Percentages (Levels 1 and 2)

•Level 1: Not Yet Meeting Expectations

•Level 2: Partially Meeting Expectations

Grade	Level 1	Level 1	Level 1	Level 1	Level 2	Level 2	Level 2	Level 2
	2022	2022	2023	2023	2022	2022	2023	2023
	WMHS	State	WMHS	State	WMHS	State	WMHS	State
9	11.4	11.9	9.6	14.9	17.6	15.6	17.1	14.9



Comparison of West Milford's Spring 2022 and 2023 NJSLA Administrations English Language Arts – Percentages (Levels 3 and 4)

- •Level 3: Approaching Expectations
- •Level 4: Meeting Expectations

Grade	Level 3 2022 District	Level 3 2022 State	Level 3 2023 District	Level 3 2023 State	Level 4 2022 District	Level 4 2022 State	Level 4 2023 District	Level 4 2023 State
3	22.9	22.0	32.8	22.5	43.3	36.2	38.5	36.7
4	28.7	21.9	28.8	21.3	40.0	35.3	41	36.5
5	26.1	23.2	22.6	20.3	50.0	40.4	54.3	43.3
6	35.5	26.3	31.5	24.6	35.5	37.4	37.9	37.6
7	28.4	21.5	37.5	19.9	38.3	31.4	30.8	32.5
8	27	21.2	28.2	20.1	44.9	35.8	40.1	35.8



Comparison of West Milford's Spring 2022 and 2023 NJSLA Administrations English Language Arts – Percentages (Levels 3 and 4)

- •Level 3: Approaching Expectations
- •Level 4: Meeting Expectations

Grade	Level 3	Level 3	Level 3	Level 3	Level 4	Level 4	Level 4	Level 4
	2022	2022	2023	2023	2022	2022	2023	2023
	WMHS	State	WMHS	State	WMHS	State	WMHS	State
9	32.9	23.6	23.1	18.2	31.9	36.5	43.8	36.7

Notes: Percer

Notes: Percentages may not total 100 due to rounding.

Comparison of West Milford's Spring 2022 and 2023 NJSLA Administrations English Language Arts – Percentages (Level 5)

Level 5: Exceeding Expectations

Grade	Level 5 2022 District	Level 5 2022 State	Level 5 2023 District	Level 5 2023 State
3	5.2	6.2	6.0	5.3
4	9.2	14.1	7.2	14.8
5	5.1	9.2	5.5	9.9
6	2.5	10.2	5.1	11.4
7	8.4	21.3	2.1	23.2
8	13.5	15.6	9.5	19.5

Notes: Percentages may not total 100 due to rounding.



Comparison of West Milford's Spring 2022 and 2023 NJSLA Administrations English Language Arts – Percentages (Level 5)

Level 5: Exceeding Expectations

Grade	Level 5	Level 5	Level 5	Level 5
	2022	2022	2023	2023
	WMHS	State	WMHS	State
9	6.2	12.4	6.4	15.3



Data Notes: Comparison of West Milford's Spring 2022 and 2023 NJSLA Administrations English Mathematics– Percentages

- •Grade 8 data: Some students in grade 8 participated in the Algebra I assessment in place of the 8th grade Math assessment. Thus, Math 8 outcomes are not representative of grade 8 performance as a whole.
- •Algebra 1, 2 and Geometry data: Students in grades 11 and 12 were not included.
- •Percentages may not total 100 due to rounding.



Comparison of West Milford's Spring 2022 and 2023 NJSLA Administrations Mathematics– Percentages (Levels 1 and 2)

•Level 1: Not Yet Meeting Expectations

•Level 2: Partially Meeting Expectations

Grade	Level 1 2022 District	Level 1 2022 State	Level 1 2023 District	Level 1 2023 State	Level 2 2022 District	Level 2 2022 State	Level 2 2023 District	Level 2 2023 State
3	5.2	13.3	6.3	12.5	12.8	18.3	15.6	16.7
4	4.6	13.1	6.8	13.1	17.3	22.6	11.7	17.8
5	6.4	15.1	5.5	13.1	18.9	23.0	16.0	21.4
6	9.1	15.3	6.9	14.2	25.2	24.9	25.4	23.2
7	6.3	10.9	16.3	12.7	31.2	23.6	34.9	22.8
8	24.8	30.4	31.6	33.9	36.4	31.9	32.7	26.9
Algebra 1	12.4	17.7	9.8	15.8	17.1	22.6	26.5	25.8
Geometry	1.2	6.4	1.0	5.3	12.0	18.3	13.0	13.8



Comparison of West Milford's Spring 2022 and 2023 NJSLA Administrations Mathematics– Percentages (Levels 1 and 2)

•Level 1: Not Yet Meeting Expectations

•Level 2: Partially Meeting Expectations

Grade	Level 1 2022 WMHS	Level 1 2022 State	Level 1 2023 WMHS	Level 1 2023 State	Level 2 2022 WMHS	Level 2 2022 State	Level 2 2023 WMHS	Level 2 2023 State
Algebra 1	20.9	17.8	13.5	15.9	22.2	22.7	33.1	25.9
Geometry	1.9	6.9	1.5	5.7	17.3	18.9	12.1	14.3
Algebra 2	9.1	14.3	0	16.4	0	14.3	19	13.9



Comparison of West Milford's Spring 2022 and 2023 NJSLA Administrations Mathematics– Percentages (Levels 3 and 4)

•Level 3: Approaching Expectations

•Level 4: Meeting Expectations

Grade	Level 3 2022 District	Level 3 2022 State	Level 3 2023 District	Level 3 2023 State	Level 4 2022 District	Level 4 2022 State	Level 4 2023 District	Level 4 2023 State
3	25.1	23.0	24.5	24.8	46.4	32.8	44.3	34.0
4	34.2	24.8	28.8	24.7	39.3	33.2	47.7	37.2
5	36.9	25.9	38.0	25.5	34.3	28.9	35.5	31.4
6	41.7	28.5	36.6	28.3	22.3	26.0	28.0	27.7
7	41.6	31.5	39.1	30.7	20.8	28.9	9.8	29.0
8	26.7	22.3	20.5	21.4	12.1	14.6	15.2	16.7
Algebra 1	42.9	24.7	35.9	23.2	27.6	32.1	27.8	29.8
Geometry	55.4	30.5	50.0	29.7	30.1	38.5	36.0	41.7



Comparison of West Milford's Spring 2022 and 2023 NJSLA Administrations Mathematics– Percentages (Levels 3 and 4)

- •Level 3: Approaching Expectations
- •Level 4: Meeting Expectations

Grade	Level 3 2022 WMHS	Level 3 2022 State	Level 3 2023 WMHS	Level 3 2023 State	Level 4 2022 WMHS	Level 4 2022 State	Level 4 2023 WMHS	Level 4 2023 State
Algebra 1	39.2	24.7	36.2	23.1	17.7	31.9	17.2	29.7
Geometry	61.5	30.1	48.5	29.5	19.2	37.8	37.9	41.1
Algebra 2	18.2	18.1	33.3	16	72.7	45.4	47.6	44.2



Comparison of West Milford's Spring 2022 and 2023 NJSLA Administrations Mathematics– Percentages (Level 5)

Level 5: Exceeding Expectations

Grade	Level 5 2022 District	Level 5 2022 State	Level 5 2023 District	Level 5 2023 State
3	10.4	12.6	9.4	11.9
4	4.6	6.2	5.0	7.1
5	3.4	7.1	5.0	8.7
6	1.7	5.3	3.0	6.6
7	0.0	5.1	0.0	4.8
8	0.0	0.8	0.0	1.1
Algebra 1	0.0	2.9	0.0	5.3
Geometry	1.2	6.3	0.0	9.5



Comparison of West Milford's Spring 2022 and 2023 NJSLA Administrations Mathematics– Percentages (Level 5)

Level 5: Exceeding Expectations

Grade	Level 5 2022 WMHS	Level 5 2022 State	Level 5 2023 WMHS	Level 5 2023 State
Algebra 1	0.0	2.9	0.0	5.3
Geometry	0.0	6.2	0.0	9.4
Algebra 2	0.0	7.8	0.0	9.5



Comparison of West Milford's Spring 2022 and 2023 NJSLA Administrations Mathematics– Percentages (Levels 4 and 5)

•Level 4: Meeting Expectations [750 - 809]

•Level 5: Exceeded Expectations [810 - 850]

Grade/Scale Score	Level 4/5 2022 District	Level 4/5 2022 State	Level 4/5 2023 District	Level 4/5 2023 State
3	56.9	45.4	53.6	45.9
4	43.9	39.4	52.7	44.4
5	37.8	36.1	40.5	40.0
6	24.0	31.3	31.0	34.3
7	20.8	34.1	9.8	33.8
8	12.1	15.4	15.2	17.8
Alg 1	27.6	34.8	27.8	35.0
Geo	31.3	44.0	36.0	50.5



Comparison of West Milford's Spring 2022 and 2023 NJSLA Administrations Mathematics– Percentages (Levels 4 and 5)

•Level 4: Meeting Expectations [750 - 809]

•Level 5: Exceeded Expectations [810 - 850]

Grade/Scale Score	Level 4/5 2022 District	Level 4/5 2022 State	Level 4/5 2023 District	Level 4/5 2023 State
Alg 1	17.7	34.8	17.2	35.0
Geo	19.2	44.0	37.9	50.5
Algebra 2	72.7	53.2	47.6	53.7



Comparison of West Milford's Spring 2022 and 2023 NJSLA Administrations ELA– Percentages (Levels 4 and 5)

- •Level 4: Meeting Expectations
- •Level 5: Exceeded Expectations

Grade/Scale Score	Level 4/5 2022 District	Level 4/5 2022 State	Level 4/5 2023 District	Level 4/5 2023 State
3	48.6	42.4	41.7	41.9
4	49.2	49.4	48.2	51.3
5	55.1	49.6	59.8	53.3
6	38.0	47.5	43.0	49.0
7	46.7	52.7	32.9	55.7
8	58.4	51.3	49.6	55.3

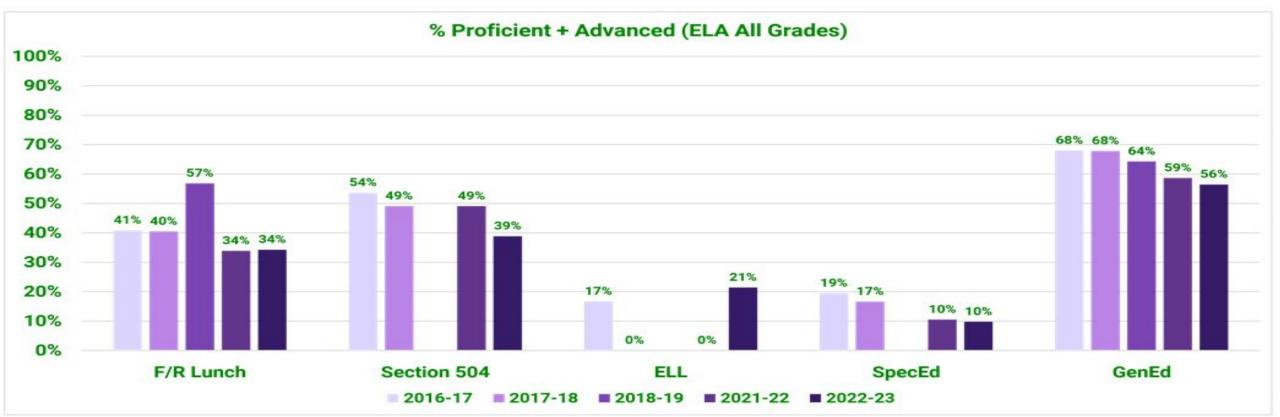


Comparison of West Milford's Spring 2022 and 2023 NJSLA Administrations ELA– Percentages (Levels 4 and 5)

- •Level 4: Meeting Expectations
- •Level 5: Exceeded Expectations

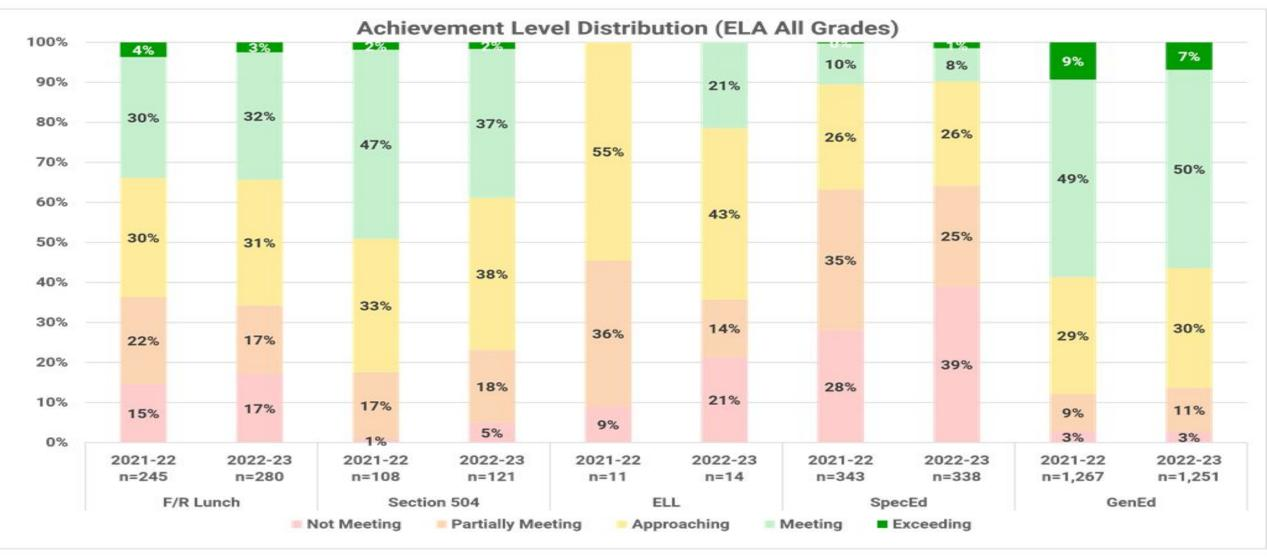
Grade/Scale Score	Level 4/5 2022 WMHS	Level 4/5 2022 State	Level 4/5 2023 WMHS	Level 4/5 2023 State
9	38.1	48.9	50.2	52



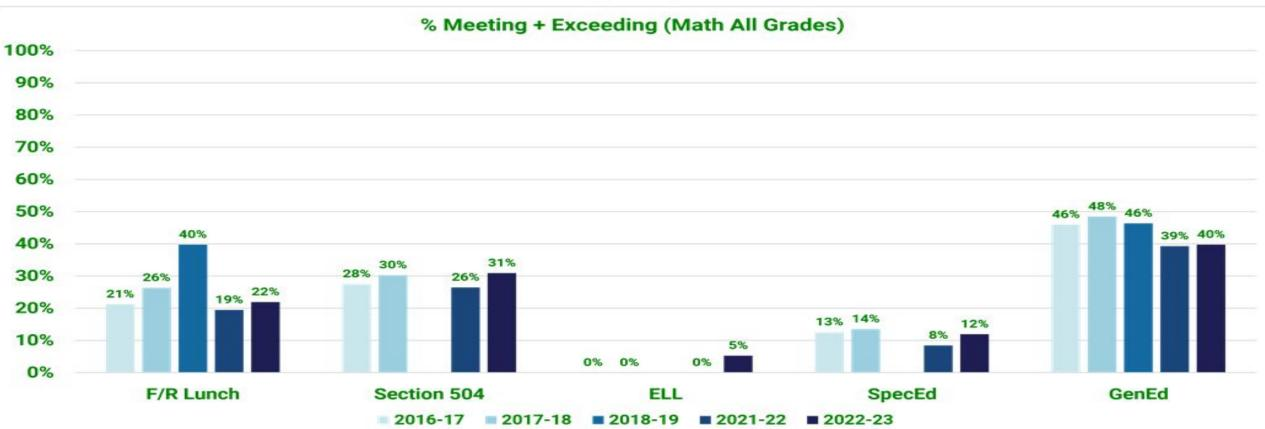


		2016-17		2017-18		2018-19		2021-22		2022-23		2016-17	2017-18	2018-19	2021-22	2022-23	
Subject	Grade	Program	N-Count	% of													
ELA	All Grades	F/R Lunch	262	15%	257	15%	257	15%	245	15%	280	17%	41%	40%	57%	34%	34%
ELA	All Grades	Section 504	110	6%	110	6%	0	0%	108	7%	121	8%	54%	49%		49%	39%
ELA	All Grades	ELL	6	0%	6	0%	0	0%	11	1%	14	1%	17%	0%		0%	21%
ELA	All Grades	SpecEd	370	21%	361	21%	0	0%	343	21%	338	21%	19%	17%		10%	10%
ELA	All Grades	GenEd	1,359	78%	1,352	79%	1,690	100%	1,267	78%	1,251	78%	68%	68%	64%	59%	56%
ELA	All Grades	All	1,733		1,719		1,690		1,620		1,601		58%	57%	64%	48%	46%

Noviotic Doolutics

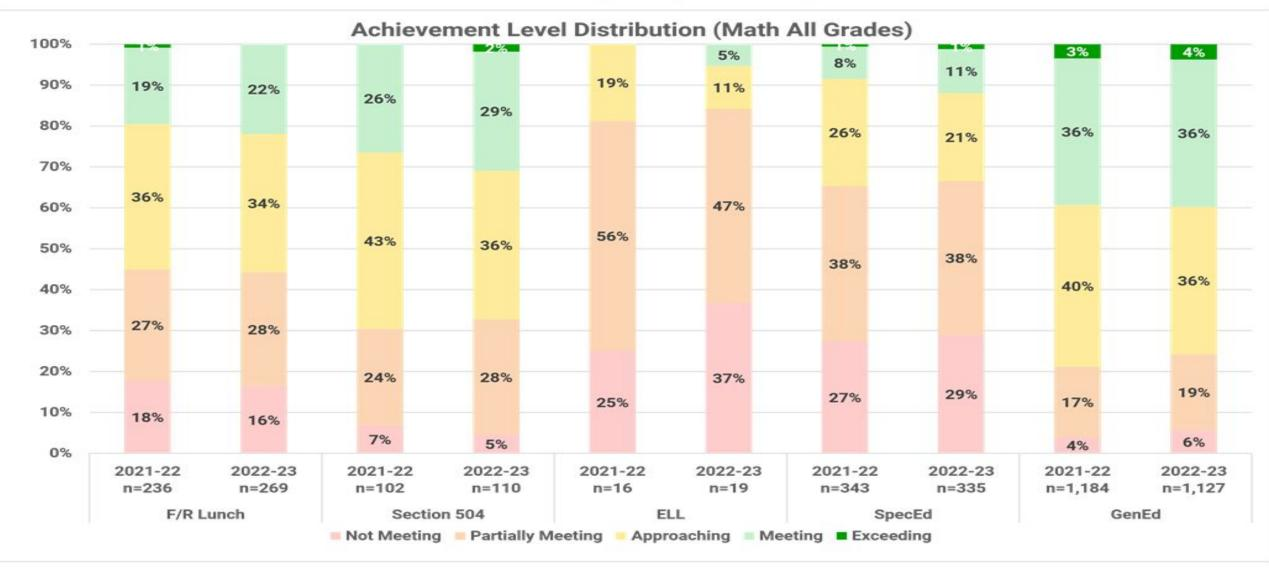


Novioator Poolutica



	et		2016	-17	2017	-18	2018	8-19	2021	-22	2022	-23	2016-17	2017-18	2018-19	2021-22	2022-23
Subject	Grade	Program	N-Count	% of		% Meeting + Exceeding											
Math	All Grades	F/R Lunch	259	15%	258	15%	254	15%	236	15%	269	18%	21%	26%	40%	19%	22%
Math	All Grades	Section 504	109	6%	109	7%	0	0%	102	7%	110	7%	28%	30%		26%	31%
Math	All Grades	ELL	7	0%	9	1%	0	0%	16	1%	19	1%	0%	0%		0%	5%
Math	All Grades	SpecEd	381	22%	355	21%	0	0%	343	22%	335	23%	13%	14%		8%	12%
Math	All Grades	GenEd	1,323	77%	1,306	78%	1,661	100%	1,184	77%	1,127	76%	46%	48%	46%	39%	40%
Math	All Grades	All	1,709		1,670		1,661		1,542		1,479		38%	41%	46%	32%	33%

Navigator Analytics



Navigator Analytics

Notable Achievements

West Milford vs. State of NJ

Elementary Mathematics!

- Math Grade 3: 53.6 45.9
- Math Grade 4: 52.7 44.4
- Math Grade 5: **40.5 -** 40.0

<u>Science</u> Grade 5: **28.5** - 26.8





Notable Achievements

WMHS vs. State of NJ % Change in passing scores (Levels 4&5) 2022 to 2023

<u>Growth in ELA</u> + 12. 1 (WMHS) vs. + 3.1 (NJ)

<u>Growth in Math</u> in Geometry (WMHS) + 18.7 vs. + 6.5 (NJ)

<u>Growth in Science</u> Gr. 11 + 4.5 (WMHS) vs. + 1 (NJ)





Resources for Parents

- NJDOE Department of Assessments
- NJDOE Parent Portal
- NJ Score Report Guide



Elementary K-5

Mathematics

- Continued Standards-based, best practice professional development
 - Conquer Math
- Eureka Math Implementation
 - Walkthroughs
- iReady
 - Diagnostic Assessment for Students Performing Below Grade Level Expectations
 - MyPath (Student Individualized Learning Plans)
- Grade Level Data Team Analysis (LinkIt! Navigator Reports)
 - "By name and by need"
 - LinkIt! Navigator Reports



Elementary K-5

- <u>ELA</u>
 - District Literacy Committee
 - Research, review, and recommend ELA program replacement for 2024-2025
 - Collaborate with Director of Education to engage with sustainable and meaningful professional development provider.
 - iReady
 - Diagnostic Assessment for Students Performing Below Grade Level Expectations
 - MyPath (Student Individualized Learning Plans)
 - Grade Level Data Team Analysis
 - "By name and by need"
 - LinkIt! Navigator Reports



Macopin School

- •Vertical Articulation Meetings [5-9]
 - iReady [analyze the data]
 - Interdisciplinary writing
 - LinkIt! Navigator Reports
- Environment SEL
- Action Plans PD, Instruction, Curriculum Development, Intervention Meetings



All Schools

New Jersey Social and Emotional Learning **Competencies and Sub-Competencies**

Social

Awareness

and identify the

thoughts, feelings,

an awareness of the

differences among

individuals, groups,

and others' cultural

and perspectives

Recognize

of others

Demonstrate

backgrounds





Awareness

- Recognize one's feelings and thoughts Recognize the impact of
- one's feelings and thoughts on one's own behavior Recognize one's personal traits, strengths,
- and limitations Recognize the importance of self-confidence

tasks and


in handling daily methods to achieve challenges



Self-Management

- Understand and practice
- strategies for managing one's own emotions, thoughts, and behaviors
- Recognize the skills needed to establish and achieve personal and educational goals
- Identify and apply ways to persevere or overcome barriers through alternative

one's goals



 Demonstrate an awareness of the expectations for social interactions in a variety of settings



Responsible **Decision-Making**

- Develop, implement, and model effective problem-solving and critical
- thinking skills Identify the consequences associated with one's
- actions in order to make constructive choices Evaluate
- personal, ethical. safety, and civic impact of decisions



- interpersonal conflicts in constructive ways Identify
 - who, when, where, or how to seek help
 - for oneself or others when needed



Relationship Skills

- Establish and maintain healthy relationships Utilize positive communication and
- social skills to interact effectively with others
- Identify ways to resist inappropriate social pressure
- Demonstrate the ability to prevent and resolve



41

Macopin School

Mathematics

- Continued Standards-based, best practice professional development
 - Conquer Math
- Algebra 1 & Geometry HS & Macopin Articulation
 - Teachers of Algebra 1 & Geometry Shared Scope and Sequence
 - Conquer Math Summer Curriculum (Binders Available for Review)
- iReady
 - Diagnostic Assessment ALL Students
 - MyPath (Student Individualized Learning Plans)



Macopin School

<u>ELA</u>

- Continued Standards-based, best practice professional development
 - 2023 NJSLS update
 - i-Ready implementation → differentiated instruction
 - SEL: NJDOE Competencies
- Gr 8 to 9 HS & Macopin Articulation
 - Align Scope and Sequence
- iReady
 - Diagnostic Assessment ALL Students
 - MyPath (Student Individualized Learning Plans)



West Milford High School

Mathematics

- Continued Standards-based, best practice professional development
 - Conquer Math
- Algebra 1 & Geometry HS & Macopin Articulation
 - Teachers of Algebra 1 & Geometry Shared Scope and Sequence
 - Conquer Math Summer Curriculum (Binders Available for Review)
- iReady
 - Diagnostic Assessment for Students Performing Below Grade Level Expectations
 - MyPath (Student Individualized Learning Plans)
- Department Data Team Analysis
 - "By name and by need"
 - LinkIt! Navigator Reports



West Milford High School

<u>English</u>

- Continued Standards-based, best practice professional development
 - 2023 NJSLS update
 - SEL: NJDOE Competencies
- Grade 8 & 9 English Articulation
 - Align Scope and Sequence
- iReady
 - Diagnostic Assessment for Students Performing Below Grade Level Expectations
 - MyPath (Student Individualized Learning Plans)
- Department Data Analysis, e.g.:
 - NJSLA released items, areas of strength & focus
 - Evidence Statement Tables
 - LinkIt! Navigator Reports





Pulling the same rope...



